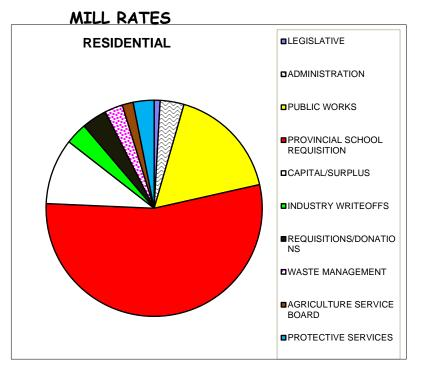
2023

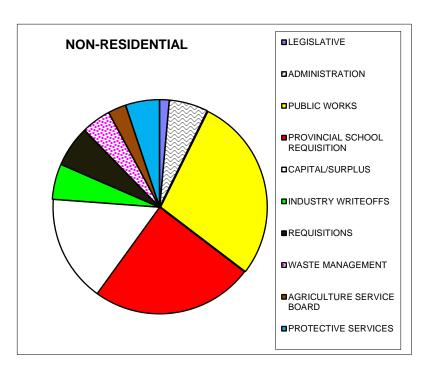
RESIDENTIAL LEGISLATIVE 0.038 0.152 ADMINISTRATION PUBLIC WORKS 0.725 PROVINCIAL SCHOOL REQUISITION 2.309 CAPITAL/SURPLUS 0.419 INDUSTRY WRITEOFFS 0.138 0.160 REQUISITIONS/DONATIONS WASTE MANAGEMENT 0.115 AGRICULTURE SERVICE BOARD 0.070 PROTECTIVE SERVICES 0.133

Total Mill rate

4.259

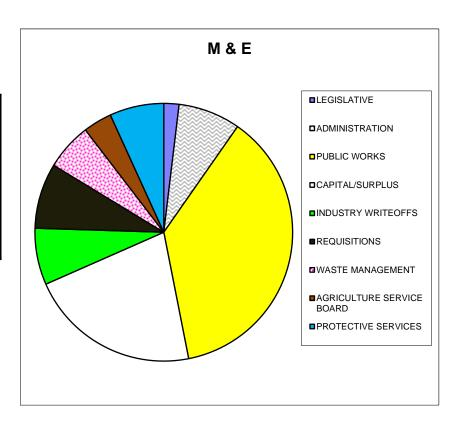


NON-RESIDENTIAL & LINEAR	
LEGISLATIVE	0.206
ADMINISTRATION	0.844
PUBLIC WORKS	4.025
PROVINCIAL SCHOOL REQUISITION	3.531
CAPITAL/SURPLUS	2.326
INDUSTRY WRITEOFFS	0.768
REQUISITIONS	0.887
WASTE MANAGEMENT	0.638
AGRICULTURE SERVICE BOARD	0.390
PROTECTIVE SERVICES	0.736
Total Mill Rate	14.351

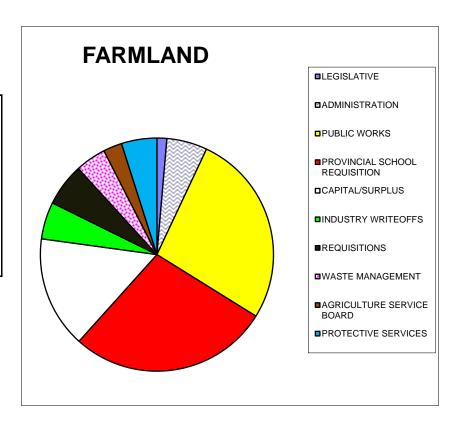


2023 MILL RATES

M&E	
LEGISLATIVE	0.206
ADMINISTRATION	0.844
PUBLIC WORKS	4.025
CAPITAL/SURPLUS	2.326
INDUSTRY WRITEOFFS	0.768
REQUISITIONS	0.887
WASTE MANAGEMENT	0.638
AGRICULTURE SERVICE BOARD	0.390
PROTECTIVE SERVICES	0.736
Total Mill Rate	10.820



<u>FARMLAND</u>	
LEGISLATIVE	0.114
ADMINISTRATION	0.467
PUBLIC WORKS	2.230
PROVINCIAL SCHOOL REQUISITION	2.309
CAPITAL/SURPLUS	1.288
INDUSTRY WRITEOFFS	0.426
REQUISITIONS	0.492
WASTE MANAGEMENT	0.354
AGRICULTURE SERVICE BOARD	0.216
PROTECTIVE SERVICES	0.408
Total Mill rate	8.304



2023 MILL RATES

SMALL BUSINESS	
LEGISLATIVE	0.154
ADMINISTRATION	0.633
PUBLIC WORKS	3.021
PROVINCIAL SCHOOL REQUISITION	3.531
CAPITAL/SURPLUS	1.746
INDUSTRY WRITEOFFS	0.577
REQUISITIONS	0.666
WASTE MANAGEMENT	0.479
AGRICULTURE SERVICE BOARD	0.292
PROTECTIVE SERVICES	0.552
Total Mill Rate	11.651

